The Model S3 hydrant is designed for use anywhere potable water is required.

Unlike conventional hydrants which drain the water into the ground, the Model S3 employs a reservoir below frost line to contain the water. The hydrant is completely sealed to prevent surface and ground water from entering reservoir or service line. The valve, with it's unique venturi design, removes the stored water along with the water being used.

The Model S3 is equipped with a diverter spout, which allows the hydrant to be operated independently from the backflow preventer. When the hydrant is to be used with a hose, the diverter sleeve is pulled down during flow and water is automatically diverted to the backflow preventer hose connection. The diverter will work with or without a hose attached to the backflow preventer and will automatically release any time the hydrant is shut off.

An important feature of the S3 is easy maintenance. The entire working portion of the hydrant can be removed from the reservoir without any excavation.

SPECIFICATIONS:

HOSE CONNECTION BACKFLOW PREVENTER (BFP)

- NIDEL® Model 37HF
- ASSE 1052
- Field Testable (see instruction sheet)
- Two Check Valves

OPTIONAL: ASSE 1057 listed - Consists of NIDEL® Model 34HF Single Check Vacuum Breaker Order example: S3-Bury Depth-SC

FEMALE INLET - 1" N.P.T.

MIN PRESSURE - 20 psi

MAX PRESSURE - 100 psi

MAX TEMPERATURE - 120° F

Patent Information: http://www.woodfordmfg.com/Woodford/patents/

Installation and Troubleshooting Instructions see woodfordmfg.com or call 1-800-621-6032

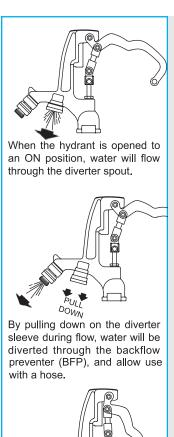
NOTICE

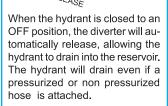
FOR WINTER USE: The hydrant must be operated at full flow, through the diverter, for a minimum of 30 seconds before and after each use to drain the hydrant and prevent freezing.

Backflow Protected Automatic Draining Freezeless

WOODFORD

Sanitary Yard Hydrant Model S3

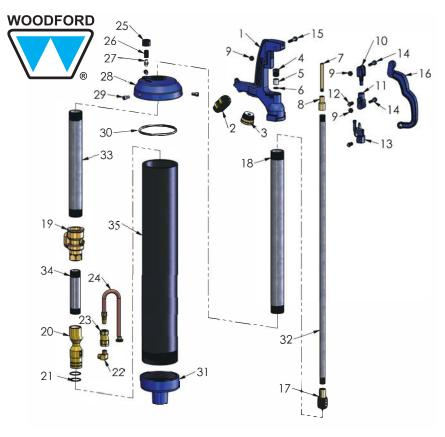






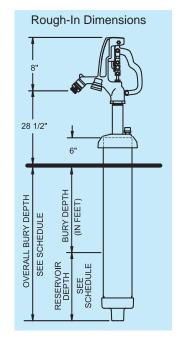
When ordering, specify bury depth.

©2021 WOODFORD Mfg. Rev. 09/21 Form No. S3.113



Bury Depth	1'	2'	3'	4' *	5' *	6' *	7' *
Reservoir Depth	10 1/2"	11 7/8"	13 1/4"	14 5/8"	16"	17 3/8"	18 3/4"
Overall Bury Depth	22 1/2"	35 7/8"	49 1/4"	62 5/8"	76"	89 3/8"	102 3/4"
Weight (lbs)	36	42	48	54	59	65	71

* Must ship by truck line due to length.



MODEL S3 PARTS LIST

	MODE	L 33 FARTS LIST				
ITEM	PART #	DESCRIPTION				
	15219	S3 Head Assembly				
		(Includes Items 1-16)				
1	10449	Head				
2	37HF-BR	37HF Backflow Preventer				
3	15220	Diverter Assembly				
4	10100	Packing Nut				
5	10101	Packing				
6	10102	Packing Support Washer				
7	10104	Brass Rod Stem				
8	10011	Reducing Coupling				
9	10206	Hex Nut				
10	10444	Upper Link				
11	15211	Lower Link (with set screw 10019)				
12	10019	Set Screw				
13	15241	Cam and Clevis Assembly (blue)				
14	10020	Link Bolt				
15	10021	Lever Bolt				
16	10443	Lever				
17	10106	Plunger				
18	10285	Upper Pipe (21 5/16" Long)				
19	10017	Valve Body (1" NPT Inlet)				
20	15189	Venturi Assembly				
21	10321	Valve Body O-Ring (2 Required)				
22	10432	Brass Elbow				
23	10408	Check Valve				
24	15216	Siphon Tube Assembly				
25	10446	Vent Cap				
26	10445	3/8" Pipe Nipple				
27	15136	Snifter Valve				
28	15218	Casing Cover w/Warning Label				
	15218N	Un-Threaded Casing Cover				
		w/Warning Label (Pre-Sept 2013)				
29	10409	Reservoir Clamp Screw (3)				
30	10410	Reservoir O-Ring				
31	10401	Inlet Casting				
32	OPERATI	NG PIPE				
		(Bury Depth & Length)				
	10023	1' Bury (35 ½" Long)				
	10024	2' Bury (47 1/2" Long)				
	10025	3' Bury (59 1/2" Long)				
	10026	4' Bury (71 ½" Long)				
	10027	5' Bury (83 1/2" Long)				
	10028	6' Bury (95 1/2" Long)				
	10029	7' Bury (107 1/2" Long)				
33	1 ¼" LOW	/ER PIPE				
		(Bury Depth & Length)				
	10270	1' Bury (13 ¾" Long)				
	10271	2' Bury (25 ¾" Long)				
	10272	3' Bury (37 ¾" Long)				
	10273	4' Bury (49 ¾" Long)				
	10274	5' Bury (61 ¾" Long)				
	10275	6' Bury (73 ¾" Long)				
	10276	7' Bury (85 ¾" Long)				
34	1" EXTEN	ISION PIPE				
(Bury Depth & Length)						
	10411	1' Bury (5 5/8" Long)				
	10412	2' Bury (7" Long)				
	10413	3' Bury (8 3/8" Long)				
	10414	4' Bury (9 3/4" Long)				
	10415	5' Bury (11 1/8" Long)				
	10416	6' Bury (12 1/2" Long)				
	10417	7' Bury (13 7/8" Long)				
35	RESERVO	DIR PVC CASING				
	(Bury	Depth & Length)				
	10421	1' Bury (26" Long)				
	10422	2' Bury (39 1/4" Long)				
	10423	3' Bury (52 ¾" Long)				
	10424	4' Bury (66" Long)				
	10425	5' Bury (79 1/2" Long)				
	10426	6' Bury (92 ¾ " Long)				
	10427	7' Bury (106 ¼ " Long)				
	15201	Warning Label Kit				
RK-Y1 Repair Kit (Includes Items 4-7 & 17)						
RK-SHL Repair Kit (Includes Items 9-15)						

For more information contact...

WOODFORD MANUFACTURING COMPANY

2121 Waynoka Road, Colorado Springs, Colorado 80915 • Phone: (800) 621-6032 • Fax: (800) 765-4115

To view our complete product line visit: www.woodfordmfg.com or email: sales@woodfordmfg.com

A Division Of WCM Industries, Inc.